المملكة العربية السعودية وزارة التعليم العالي جامعة المجمعة كلية العلوم بالزلفي قسم علوم الحاسب والمعلومات

# Computer Science & Information Program Key Performance Indicators and Benchmarking Review Report

#### **Contents**

- 1. List of the Selected KPI for the Computer Science & Information Program
- **2.** The KPI Achievements for the **Computer Science & Information** Program Compared With the External Benchmarks
- **3.** Program KPI Assessment, Analysis and Comparison with the External Benchmarks
- 4. List of Recommendations Based On the Analysis of KPI and Benchmarks
- 5. Action Proposals

1435/1436 2014/2015

المملكة العربية السعودية وزارة التعليم العالي جامعة المجمعة كلية العلوم بالزلفي قسم علوم الحاسب والمعلومات

# 1. List of Selected KPIs

- 1. Stakeholder evaluation ratings of the Mission Statement and Objectives
- **2.** Stakeholder evaluation of the Policy Handbook, including administrative flow chart and job responsibilities
- **3.** Students overall evaluation on the quality of their learning experiences at the institution.
- **4.** Proportion of courses in which student evaluations were conducted during the year.
- **5.** Proportion of programs in which there was independent verification within the institution of standards of student achievement during the year.
- **6.** Proportion of programs in which there was independent verification of standards of student achievement by people external to the institution during the year.
- **7.** Ratio of students to teaching staff (Based on full time equivalents)
- **8.** Students overall rating on the quality of their courses.
- **9.** Proportion of teaching staff with verified doctoral qualifications.
- **10.** Percentage of students entering programs who successfully complete first year.
- **11.** Proportion of students entering undergraduate programs who complete those programs in minimum time.
- **12.** Proportion of students entering post graduate programs who complete those programs in specified time.
- **13.** Proportion of graduates from undergraduate programs who within six months of graduation are:
  - (a) employed
  - (b) enrolled in further study
  - (c) not seeking employment or further study
- **14.** Ratio of students to administrative staff
- **15.** Proportion of total operating funds (other than accommodation and student allowances) allocated to provision of student services.

- **16.** Student evaluation of academic and career counselling. (Average rating on the adequacy of academic and career counselling on a five point scale).
- 17. Stakeholder evaluation of library and media center. (Average overall rating of the adequacy of the library & media center, including:
  - a) Staff assistance
  - **b**) Current and up-to-date
  - c) Copy & print facilities
  - d) Functionality of equipment
  - e) Atmosphere or climate for studying
  - f) Availability of study sites
- **18.** Number of web site publication and journal subscriptions as a proportion of the number of programs offered.
- **19.** Stakeholder evaluation of the digital library. (Average overall rating of the adequacy of the digital library, including:
  - a) User friendly website
  - **b**) Availability of the digital databases
  - c) Accessibility for users
  - d) Library skill training
- **20.** Annual expenditure on IT budget, including:
  - **a)** Percentage of the total Institution, or College, or Program budget allocated for IT
  - **b)** Percentage of IT budget allocated per program for institutional or per student for programmatic.
  - c) Percentage of IT budget allocated for software licenses.
  - d) Percentage of IT budget allocated for IT security;
  - e) Percentage of IT budge allocated for IT maintenance.
- **21.** Stakeholder evaluation of the IT services. (Average overall rating of the adequacy of:
  - **a**) IT availability
  - **b**) Security
  - c) Maintenance
  - d) Accessibility
  - e) Support systems
  - **f)** Software and up-dates
  - g) Age of hardware

المملكة العربية السعودية وزارة التعليم العالي جامعة المجمعة كلية العلوم بالزلفي قسم علوم الحاسب والمعلومات

#### **22.** Stakeholder evaluation of

- a) Websites
- **b**) e-learning services
- c) Hardware and software
- d) Accessibility
- e) Learning and Teaching
- f) Assessment and service
- g) Web-based electronic data management system or electronic resources
- **23.** Total operating expenditure (other than accommodation and student allowances) per student.
- **24.** Proportion of teaching staff leaving the institution in the past year for reasons other than age retirement.
- **25.** Proportion of teaching staff participating in professional development activities during the past year.
- **26.** Number of refereed publications in the previous year per full time equivalent member of teaching staff
- **27.** Number of citations in refereed journals in the previous year per full time equivalent teaching staff
- **28.** Proportion of full time member of teaching staff with at least one refereed publication during the previous year
- **29.** Number of papers or reports presented at academic conferences during the past year per full time equivalent members of teaching staff
- **30.** Research income from external sources in the past year as a proportion of the number of full time teaching staff members.
- **31.** Proportion of the total, annual operational budget dedicated to research.
- **32.** Proportion of full time teaching and other staff actively engaged in community service activities
- **33.** Number of community education programs provided as a proportion of the number of departments

# 2. The KPI Achievements for Computer Science & Information Program Compared With External Benchmark

المملكة العربية السعودية وزارة التعليم العالي جامعة المجمعة كلية العلوم بالزلفي قسم علوم الحاسب والمعلومات

# Computer Science& Information Program Key Performance Indicators Table 11 Standards and 33 KPIs Programs and Institutions are to complete 70% of the NCAAA KPIs.

NCAAA	KP	Key Performance Indicator	_	Actual				
Standards	I		t	Bench		al	al	Targ
	Co			mark	Ben	Ben	Bench	et
	de		h		ch	ch	mark	
			mark		Mar	Mar		h
					k (1)	k (2)		mark
Standard	S1.	1. Stakeholder evaluation ratings	100	80%	65%	80%	N/A	100
1	1	of the Mission Statement and	%	00,0	00,1			%
Mission &		Objectives						
Objectives								
•	S2.	2. Stakeholder evaluation of the	N/	N/A	N/A	70%	N/A	N/A
Standard	1	Policy Handbook, including	A					
2		administrative flow chart and job						
Governan		responsibilities.						
ce								
Administr								
ation								
	<b>S3.</b>	3. Students overall evaluation on	80	73.4	72%	78%	28.6	85
	1	the quality of their learning	%	9%			%	%
		experiences at the institution.						
	<b>S3.</b>	4. Proportion of courses in which	80	75%	73.6	77.3	100	85
Standard	2	student evaluations were	%		8%	7%	%	%
3	~-	conducted during the year.						100
Managem	S3.	5. Proportion of programs in	100	100	100	100	N/A	100
ent of	3	which there was independent	%	%	%	%		%
Quality		verification within the institution						
Assurance		of standards of student						
and	G2	achievement during the year.	100	100	100	100	NT/A	100
Improvem	S3.	6. Proportion of programs in	100	100	100	100	N/A	100
ent	4	which there was independent	%	%	%	%		%
		verification of standards of student						
		achievement by people external to						
		the institution during the year.						

Standards	I		et	l	al	al	al	Targ
	Co		Benc	Benc	Ben	Ben	Bench	et
	de		h	h	ch	ch	mark	
				mark	Mar	Mar		h
			k		k (1)	k		mark
	G 4			0.1	10.1	(2)	10.1	0.1
	<b>S4.</b>	7. Ratio of students to teaching	8:	9:1	10:1	11:1	10:1	8:1
	1	staff.	1					
	0.4	(Based on full time equivalents)	0.5	74.67	7.40/	600/	700/	00
	S4.	8. Students overall rating on the	85	74.67	74%	60%	72%	90
	2	quality of their courses.	%	%	650/	900/	250/	%
	S4.	9. Proportion of teaching staff with	95	90	65%	80%	35%	100
	3 S4.	verified doctoral qualifications.	% 60%	% 40%	18.5	3.65	0	% 75
		10. Percentage of students entering	00%	<del>11</del> U%	18.5 %	3.03 %	U	/3 %
	programs who successfully complete first year.				70	70		70
	S4.	11. Proportion of students entering	20%	0%	0%	17.3	47%	30
	5 undergraduate programs who				070	%	7//0	%
		complete those programs in				70		70
		minimum time.						
	S4.	12. Proportion of students entering	20%	11.2	9.5%	N/A	N/A	30
	6	post graduate programs who		%				%t
Standard		complete those programs in						
4		specified time.						
Learning	<b>S4.</b>	13. Proportion of graduates from						
and	7	undergraduate programs who within						
Teaching		six months of graduation are:	65	60.64	60.64	58%	33%	70%
		a. employed	% 10	% 5.32%	% 10.64	0% 50%	33% 33%	15% 15%
		b. enrolled in further study	%	34.04	10.0 <del>4</del> %	3070	3370	1370
		c. not seeking employment or	25	%	28.72			
		further study	%		%			
	S5.	14. Ratio of students to	5:	3:1	4:1	9:1	N/A	5:1
Standard	1	administrative staff	1					
5	S5.	15. Proportion of total operating	N/	N/	N/A	N/A	N/A	N/A
Student	2	funds (other than accommodation	A	A				
Administr		and student allowances) allocated to						
ation and		provision of student services.						
Support	<b>S5.</b>	16. Student evaluation of academic	90	84	N/A	65%	85.7	100
Services	3	and career counselling. (Average	%	%			%	%
		rating on the adequacy of academic						

		and career counselling on a fiv point scale).	е					
NCAAA Standards	lards I Co de				Intern al Ben ch Mar k (1)	Intern al Ben ch Mar k (2)	Extern al Bench mark	Targ et
	S6. 1	17. Stakeholder evaluation of library and media center. (Average overall rating of the adequacy of	N/A	N/ A	N/A	N/A	N/A	N/A
Standard 6 Learning Resources		the library & media center, including: a) Staff assistance, b) Current and up-to-date c) Copy & print facilities, d) Functionality of equipment, e) Atmosphere or climate for studying f) Availability of study sites, and g) Any other quality indicators of service on a five- point scale of an annual survey.).						
	S6. 2	18. Number of web site publication and journal subscriptions as a proportion of the number of programs offered	125: 1	300 /3 = 100	300/ 3 = 100	10:1	N/A	125 :1
	S6. 3	19. Stakeholder evaluation of the digital library. (Average overall rating of the adequacy of the digital library, including: a) User friendly website b) Availability of the digital databases, c) Accessibility for users, d) Library skill training and e) Any other quality indicators of service on a five- point scale of an annual survey.)	N/A	N/ A	N/A	N/A	N/A	N/A

NCAA	KP	<b>Key Performance Indicator</b>	Targe Actua Intern Intern Extern Ne					
A	I		t	l	al	al	al	Targ
Standa	Co			Benc	Ben		Bench	et
rds	de		h	h	ch	ch	mark	
			mark	mark		Mar		h
					k (1)	k		mark
	~-		27/	27/	27/1	(2)	27/1	27/1
	<b>S7.</b>	20. Annual expenditure on IT budget,	N/	N/	N/A	6000	N/A	N/A
	1	including:	A	A		:1		
		a) Percentage of the total Institution,						
		or College, or Program budget						
		allocated for IT;						
		b) Percentage of IT budget allocated						
		per program for institutional or per						
		student for programmatic;						
		c) Percentage of IT budget allocated for software licenses;						
		d) Percentage of IT budget allocated						
		for IT security;						
Standa		e) Percentage of IT budge allocated						
rd 7		for IT maintenance.						
Faciliti	S7.	21. Stakeholder evaluation of the IT	N/	N/	N/A	3:1	N/A	N/A
es and	2	services. (Average overall rating of	A	A	1 1/2 1	3.1	1 1/11	14/11
Equip	_	the adequacy of:						
ment		a) IT availability, b) Security, c)						
		Maintenance,						
		d) Accessibility						
		e) Support systems,						
		f) Software and up-dates,						
		g) Age of hardware, and						
		h) Other viable indicators of service						
		on a five- point scale of an annual						
		survey.)						
	<b>S7.</b>	22. Stakeholder evaluation of	N/	N/	N/A	70%	N/A	N/A
	3	a) Websites, b) e-learning	A	A				
		services						
		c) Hardware and software d) Accessibility						
		e) Learning and Teaching f) Assessment						
		c) Learning and reaching 1) Assessment						

and service g) Web-based electronic data management system or electronic resources (for example: institutional website providing resource sharing, networking & relevant information, including e-learning, interactive learning		
& teaching between students & faculty on a five point scale of an annual survey).		

G. 1 1	GO 1	22 T . 1	<b>N</b> T/	<b>N</b> T/	<b>N</b> T/A	<b>N</b> T/A	<b>N</b> T/	DT/A
Standard	<b>S8.1</b>			N/	N/A	N/A	N/	N/A
8		than accommodation and student	A	A			A	
Financial		allowances) per student.						
<b>Planning</b>								
and								
Manage								
ment								
	S9.1	24. Proportion of teaching staff	0.0	0.0	23%	5%	N/	0.0
Standar		leaving the institution in the past year					Α	
d 9		for reasons other than age retirement.						
<b>Faculty</b>	S9.2	25. Proportion of teaching staff	100	100	100	100	29	100%
and Staff		participating in professional	%	%	%	%	%	
Employm		development activities during the past						
ent		year.						
Processes								
		26. Number of refereed publications	15	2	0	77	4	20
	S10.1							
		equivalent member of teaching staff.						
		27. Number of citations in refereed	N/	N/	N/A	4	1.8	N/A
	S10 2	journals in the previous year per full	A	A	1 1/1 1	•	1.0	1 1/11
	D10.2	time equivalent teaching staff.	11	11				
		28. Proportion of full time member of	30	10	0%	50%	21	40%
Standar	S10.3	=	%	%	0 70	3070	%	4070
d 10	010.	refereed publication during the	/0	/0			/0	
Researc		previous year.						
h		1 ,	25	0%	0%	0%	36	50%
	C10	1 1 1	25 %	U%	U%0	U%0	30 %	30%
	S10.4	1	//0				//0	
		during the past year per full time						
		equivalent members of teaching staff.	2001	0.01	0.51			5001
		30. Research income from external	30%	0%	0%	5%		60%
			of					of

المملكة العربية السعودية وزارة التعليم العالي جامعة المجمعة كلية العلوم بالزلفي قسم علوم الحاسب والمعلومات

	S10.5	sources in the past year as a	Staff					Staff
		proportion of the number of full time	Memb					Memb
		teaching staff members.	ers					ers
	S10.6	31. Proportion of the total, annual	N/	N/	N/A	20%	N/	N/A
		operational budget dedicated to	Α	A			A	
		research.						
		32. Proportion of full time teaching	100	100	100	80%	N/	100%
Standar	S11.1	and other staff actively engaged in	%	%	%		A	
d 11		community service activities.						
Commu		33. Number of community education	3/3	2/3	2/3	2/3	N/	3/3
nity	S11.2	programs provided as a proportion of					A	
Service		the number of departments.						

# 3. The KPI Achievements for Computer Science& Information Program Compared With the External Benchmarks

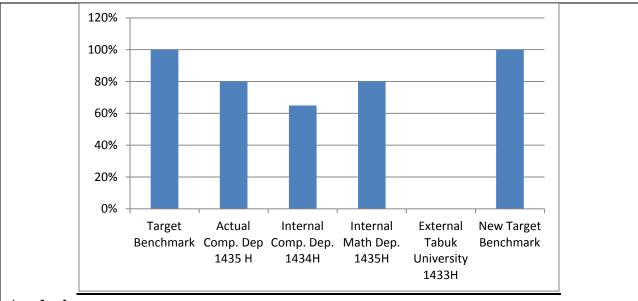
NCAAA KPI Reference Number S1.1

Institution/Program Reference Number S1.1

KPI: 1. Stakeholder evaluation ratings of the Mission Statement and Objectives (Average rating on how well the mission is known or the proportion of policy decisions that refer to the mission among criteria for the decision made the on a five point scale).

Target	Actual	Internal	Internal	External	New Target
Benchmark	Comp.	Comp.	Math Dep.	Tabuk	Benchmark
	Dep 1435	Dep.	1435H	University	
	H	1434H		1433H	
100%	80%	65%	80%	N/A	100%
	·	·	·	·	·

المملكة العربية السعودية وزارة التعليم العالي جامعة المجمعة كلية العلوم بالزلفي قسم علوم الحاسب والمعلومات



#### **Analysis:**

Stakeholder evaluation ratings of the Mission Statement and Objectives have been measured via the average ratings of staff members and students to the questionnaire

- 1- "The mission statement should be clear enough to provide criteria for evaluation of progress towards the achievement of the program goals and objectives."
- 2- "Statements of major objectives should be accompanied by specification of clearly defined and measurable indicators that are used to judge the extent to which objectives are being achieved."
- 3- "The mission should establish directions for the development of the program that are appropriate for a program of its type and the needs of students in Saudi Arabia."
- 4- "Goals for the development of the program should be consistent with and support the mission."

# **Evaluation of the Mission Statement and Objectives:**

#### **Strengths:**

- 1- The mission statements and objectives are clear and appropriate.
- 2- The mission coincides with the main functions of the college.
- 3- The mission is aligned with the university mission.
- 4- The mission has been developed after wide consultation with internal and external stakeholders.

المملكة العربية السعودية وزارة التعليم العالي جامعة المجمعة كلية العلوم بالزلفي قسم علوم الحاسب والمعلومات

# 5- The mission is the main base of full strategic and operational plan.

# NCAAA KPI Reference Number S2.1

Institution/Program Reference Number S2.1

KPI: 2. Stakeholder evaluation of the Policy Handbook, including administrative

flow chart and job responsibilities.

110 W Chart and	joe responsi	omico.			
Target	Actual	Internal	Internal	External	New Target
Benchmark	Comp.	Comp.	Math	Tabuk	Benchmark
	Dep.	Dep.	Dep.	University	
	1435 H	1434H	1435H	1433H	
N/A	N/A	N/A	70%	N/A	N/A
Analysis:					

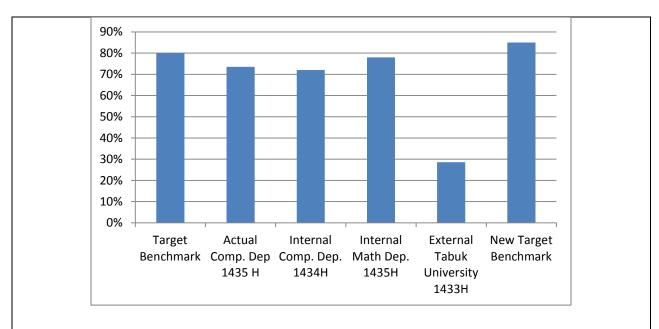
# NCAAA KPI Reference Number S3.1

Institution/Program Reference Number S3.1

KPI 3. Students overall evaluation on the quality of their learning experiences at the institution.

Target	Actual	Internal	Internal	External	New Target
Benchmark	Comp. Dep.	Comp.	Math	Tabuk	Benchmark
	1435 H	Dep.	Dep.	University	
		1434H	1435H	1433H	
80%	73.49%	72%	78%	28.6%	85%

المملكة العربية السعودية وزارة التعليم العالي جامعة المجمعة كلية العلوم بالزلفي قسم علوم الحاسب والمعلومات



#### Analysis:

The average response to this item was 73.49% only in the male section while the target benchmark was 80%. This percentage is lower than expected which indicate that there is some drawbacks in students' learning experience.

#### Recommendations:

- 1- Improve the student level of both subjects: English and Computer.
- 2- Linking the process of teaching with the practical application domain as possible

#### NCAAA KPI Reference Number S3.2

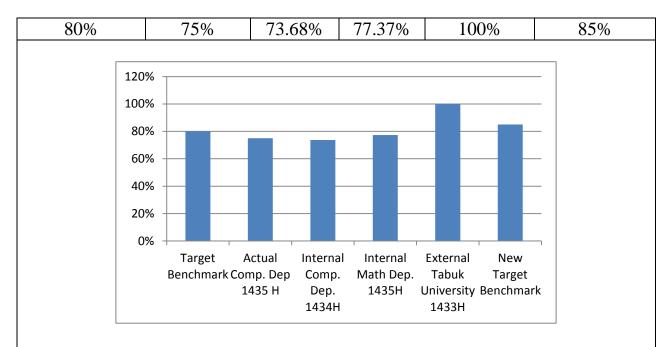
Institution/Program Reference Number S3.2

#### KPI:

4. Proportion of courses in which student evaluations were conducted during the year.

Target	Actual	Internal	Internal	External	New Target
Benchmark	Comp.	Comp.	Math	Tabuk	Benchmark
	Dep.	Dep.	Dep.	University	
	1435 H	1434H	1435H	1433H	

المملكة العربية السعودية وزارة التعليم العالي جامعة المجمعة كلية العلوم بالزلفي قسم علوم الحاسب والمعلومات



#### Analysis:

This indicator was estimated based on the survey used to evaluate the courses by students during the last year 1434 using the NCAAA form. Clearly it is shown that the actual benchmark was 75%; it is approximately the same as the last year and the internal benchmarks, but it is lower than the external benchmark. Because of the preparatory year. It means that not all courses were sure evaluated during the last year.

#### Recommendations

• Establishment for awareness programs (workshops or lectures) to spread the culture of quality among the students.

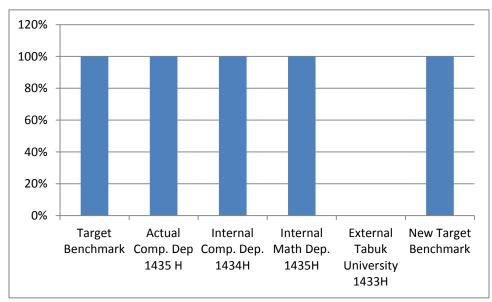
NCAAA KPI Reference Number S3.3 Institution/Program Reference Number S3.3 KPI:

5. Proportion of programs in which there was independent verification within the institution of standards of student achievement during the year.

Target	Actual	Internal	Internal	External	New Target
Benchmark	Comp.	Comp.	Math Dep.	Tabuk	Benchmark
	Dep.	Dep.	1435H	University	

المملكة العربية السعودية وزارة التعليم العالي جامعة المجمعة كلية العلوم بالزلفي قسم علوم الحاسب والمعلومات

	1435 H	1434H		1433H	
100%	100%	100%	100%	N/A	100%



# Analysis

This indicator was estimated based on the survey used to evaluate the courses by students during the last year 2014 using the NCAAA form. Clearly it is shown that the actual benchmark was 100%; so it meets the target benchmark. It means that all courses were evaluated during the last year. While the external did not consider this KPI so it is (N/A).

#### Recommendations

• Establishment for awareness programs (workshops or lectures) to spread the culture of quality among the students.

# NCAAA KPI Reference Number S3.4

Institution/Program Reference Number S3.4

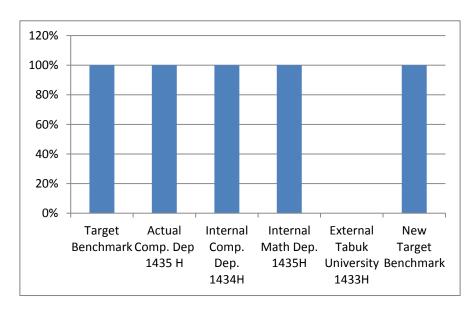
#### KPI:

6. Proportion of programs in which there was independent verification of standards of student achievement by people external to the institution during the year.

Target	Actual	Internal	Internal	External	New Target
Benchmark	Comp.	Comp.	Math Dep.	Tabuk	Benchmark

المملكة العربية السعودية وزارة التعليم العالي جامعة المجمعة كلية العلوم بالزلفي قسم علوم الحاسب والمعلومات

	Dep. 1435 H	Dep. 1434H	1435H	University 1433H	
100%	100%	100%	100%	N/A	100%



# Analysis

It is shown that the actual benchmark was 100%; so it meets the target benchmark. This means that there was independent verification of standards of student achievement by people (evaluators) external of all programs in the college.

#### Recommendations

Keeping on bringing external evaluators for verification of standards of student achievement.

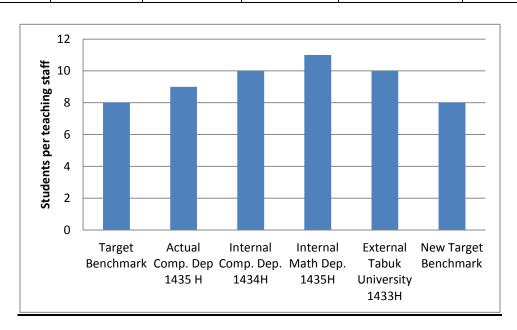
NCAAA KPI Reference Number S4.1 Institution/Program Reference Number S4.1 KPI:

7. Ratio of students to teaching staff (Based on full time equivalents)

Target	Actual	Internal	Internal	External	New Target
Benchmark	Comp.	Comp.	Math Dep.	Tabuk	Benchmark
	Dep.	Dep.	1435H	University	

المملكة العربية السعودية وزارة التعليم العالي جامعة المجمعة كلية العلوم بالزلفي قسم علوم الحاسب والمعلومات

	1435 H	1434H		1433H	
8:1	9:1	10:1	11:1	10:1	8:1



#### **Analysis:**

# Evaluation of the Ratio of students to teaching staff

Appropriateness of students/ teaching staff ratio has been calculated in first term 1435/1436.

Where the Computer Science& Information program consists of 17 teaching staff + 1 demonstrator. At the same semester the total enrolled students were 72 students.

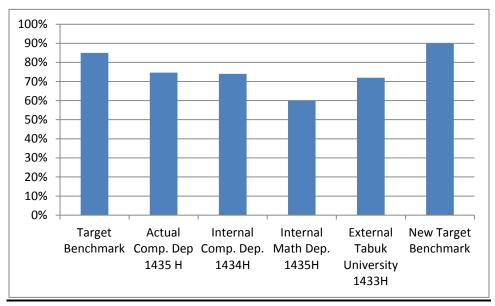
# **Strengths:**

- 1- The teaching staff will have more time for student.
- 2- The students will have more hands-on time with his teacher
- **3-** Different teaching strategies and learning styles can be accommodated.
- 4- Increasing the social and mental Student-teacher values.

NCAAA KPI Reference Number S4.2 Institution/Program Reference Number S4.2 KPI:

المملكة العربية السعودية وزارة التعليم العالي جامعة المجمعة كلية العلوم بالزلفي قسم علوم الحاسب والمعلومات

8. Students overall rating on the quality of their courses.								
Target Actual Internal Internal External New Target								
Benchmark	Comp.	Comp.	Math Dep.	Tabuk	Benchmark			
	Dep.	Dep.	1435H	University				
	1435 H	1434H		1433H				
85%	74.67%	74%	60%	72%	90%			



#### **Analysis:**

Evaluation of the Students overall rating on the quality of their courses have been accounted via the average ratings of students to the course evaluation survey:

- **1-** The course outline (including the knowledge and skills the course was designed to develop) was made clear to me
- **2-** Sources of help for me during the course including faculty office hours and reference material, were made clear to me
- **3-** My instructor(s) were fully committed to the delivery of the course. e.g. classes started on time, instructor always present, material well prepared
- **4-** Course materials were of up to date and useful. texts, handouts, references etc

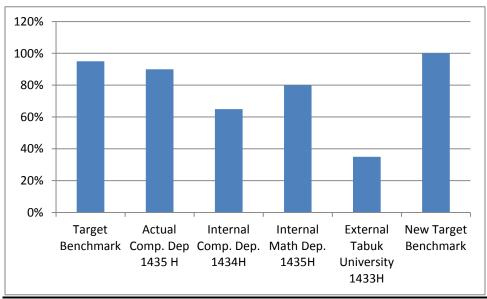
# **Strengths:**

المملكة العربية السعودية وزارة التعليم العالي جامعة المجمعة كلية العلوم بالزلفي قسم علوم الحاسب والمعلومات

NCAAA KPI Reference Number S4.3 Institution/Program Reference Number S4.3 KPI:

9. Proportion of teaching staff with verified doctoral qualifications

Target	Actual	Internal	Internal	External	New Target
Benchmark	Comp.	Comp.	Math Dep.	Tabuk	Benchmark
	Dep.	Dep.	1435H	University	
	1435 H	1434H		1433H	
95%	90%	65%	80%	35%	100%



# **Analysis:**

The proportion of teaching staff with verified doctoral qualifications have been calculated in first term 1435/1436. Where it has been found that 94% of the teaching staff has a verified doctoral qualification.

# **Strengths:**

- 1- Teaching staff with verified doctoral qualifications have more experience of education process.
- 2- Various highly skilled teaching staff within the education process earns it effectiveness.

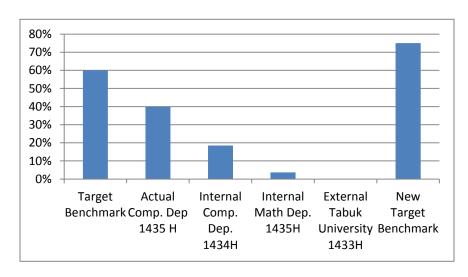
# NCAAA KPI Reference Number S4.4

المملكة العربية السعودية وزارة التعليم العالي جامعة المجمعة كلية العلوم بالزلفي قسم علوم الحاسب والمعلومات

Institution/Program Reference Number S4.4 KPI:

10. Percentage of students entering programs who successfully complete first year.

	)	<u> </u>	0		J
Target	Actual	Internal	Internal	External	New Target
Benchmark	Comp.	Comp.	Math Dep.	Tabuk	Benchmark
	Dep.	Dep.	1435H	University	
	1435 H	1434H		1433H	
60%	40%	18.5%	3.65%	0	75%



# Analysis

This indicator shows that the actual benchmark (40%), which is less than the target benchmark but it's better than the internal benchmark (last year and Math department benchmark), while the external benchmark Tabuk University was N/A.

NCAAA KPI Reference Number S4.5

Institution/Program Reference Number S4.5

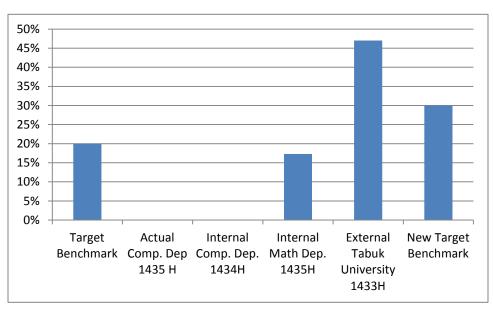
#### KPI:

11. Proportion of students entering undergraduate programs who complete those programs in minimum time.

Target	Actual	Internal	Internal	External	New Target
Benchmark	Comp.	Comp.	Math Dep.	Tabuk	Benchmark

المملكة العربية السعودية وزارة التعليم العالي جامعة المجمعة كلية العلوم بالزلفي قسم علوم الحاسب والمعلومات

	Dep. 1435 H	Dep. 1434H	1435H	University 1433H	
20%	0%	0%	17.3%	47%	30%



# Analysis

This indicator shows that the actual benchmark is very low while the internal benchmark (Math Department) is almost near the target benchmark.

#### **Recommendations:**

1- Students must be encouraged by a academic advisors to get through the department program in minimum time

NCAAA KPI Reference Number S4.6


Institution/Program Reference Number S4.6

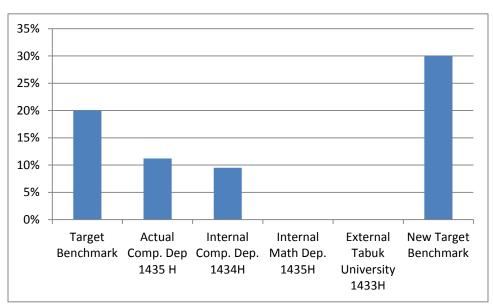
# KPI:

12. Proportion of students entering post graduate programs who complete those programs in specified time.

Target	Actual	Internal	Internal	External	New Target
Benchmark	Comp.	Comp.	Math Dep.	Tabuk	Benchmark
	Dep.	Dep.	1435H	University	
	1435 H	1434H		1433H	

المملكة العربية السعودية وزارة التعليم العالي جامعة المجمعة كلية العلوم بالزلفي قسم علوم الحاسب والمعلومات





#### **Analysis**

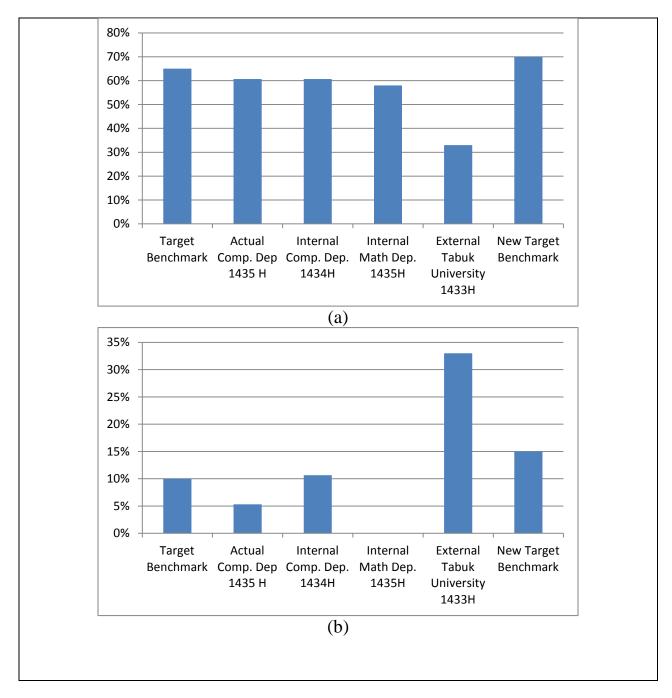
This indicator shows that the actual benchmark is 11.2% which is almost half of the Target benchmark but it is better than last year

# NCAAA KPI Reference Number S4.7 Institution/Program Reference Number S4.7

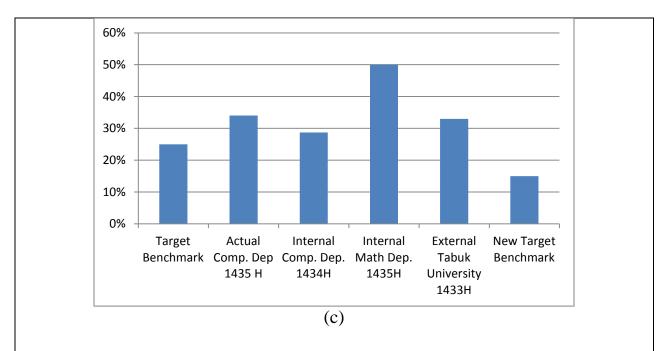
#### KPI:

13. Proportion of graduates from undergraduate programs who within six months of graduation are: (a) employed (b) enrolled in further study (c) not seeking employment or further study

Target Benchmark	Actual Comp. Dep. 1435 H	Internal Comp. Dep. 1434H	Internal Math Dep. 1435H	External Tabuk University 1433H	New Target Benchmark
65%	60.64%	60.64%	58%	33%	70%
10%	5.32%	10.64%	0%	33%	15%
25%	34.04%	28.72%	50%	33%	15%



المملكة العربية السعودية وزارة التعليم العالي جامعة المجمعة كلية العلوم بالزلفي قسم علوم الحاسب والمعلومات



# Analysis

The result of employed part of this KPI, the actual benchmark was almost equal to Target benchmark and there was no difference regards to last year or the other internal benchmarks (Math Dep.) but it still better than the external benchmark (Tabuk University)

The result of enrolled in further study part of this KPI, the actual benchmark is less than external (Tabuk University), and last year was much better.

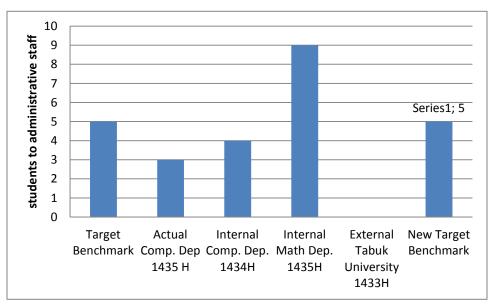
#### Recommendations

- 1- Support the graduated student with some specialized high-level training courses that helps to raise the employment opportunities for our graduated students.
- 2- Work to set up partnerships with the business sector.

NCAAA KPI Reference Number S5.1 Institution/Program Reference Number S5.1

المملكة العربية السعودية وزارة التعليم العالي جامعة المجمعة كلية العلوم بالزلفي قسم علوم الحاسب والمعلومات

KPI:									
14. Ratio of s	14. Ratio of students to administrative staff								
Target	Actual	Internal	Internal	External	New Target				
Benchmark	Comp.	Comp.	Math Dep.	Tabuk	Benchmark				
	Dep.	Dep.	1435H	University					
	1435 H	1434H		1433H					
5·1	3:1	4.1	9.1	N/A	5.1				



#### **Analysis**

This indicator shows that the actual benchmark need more improvement in comparison with the target benchmarks and last year or even the internal (Math Dep.)

#### Recommendations

1- The university can Increase accepting number of students through Increasing administrative staff.

# NCAAA KPI Reference Number S5.2

المملكة العربية السعودية وزارة التعليم العالي جامعة المجمعة كلية العلوم بالزلفي قسم علوم الحاسب والمعلومات

Institution/Program Reference Number S5.2 KPI:

15. Proportion of total operating funds (other than accommodation and student allowances) allocated to provision of student services.

ano wances) a	and wanted) and acted to provide or stadent services.						
Target	Actual	Internal	Internal	External	New Target		
Benchmark	Comp.	Comp.	Math Dep.	Tabuk	Benchmark		
	Dep.	Dep.	1435H	University			
	1435 H	1434H		1433H			
N/A	N/A	N/A	N/A	N/A	N/A		

Analysis

NCAAA KPI Reference Number S5.3

Institution/Program Reference Number S5.3

#### KPI:

16. Student evaluation of academic and career counselling. (Average rating on the adequacy of academic and career counselling on a five point scale).

Target	Actual	Internal	Internal	External	New Target
Benchmark	Comp.	Comp.	Math Dep.	Tabuk	Benchmark
	Dep.	Dep.	1435H	University	
	1435 H	1434H		1433H	
90%	84%	N/A	65%	85.7%	100%

# Analysis

The result for this KPI, the actual benchmark was nearly equal to the target benchmark and the external (Tabuk University)

#### Recommendations

1-Improve Academic Advising activities work.

NCAAA KPI Reference Number S6.1

Institution/Program Reference Number S6.1

KPI:

المملكة العربية السعودية وزارة التعليم العالي جامعة المجمعة كلية العلوم بالزلفي قسم علوم الحاسب والمعلومات

- 17. Stakeholder evaluation of library and media center. (Average overall rating of the adequacy of the library & media center, including:
- a) Staff assistance

b) Current and up-to-

date

c) Copy & print facilities equipment,

d) Functionality of

e) Atmosphere or climate for studying study sites, and

f) Availability of

Target Benchmark	Actual Comp. Dep. 1435 H	Internal Comp. Dep. 1434H	Internal Math Dep. 1435H	External Tabuk University 1433H	New Target Benchmark
N/A	N/A	N/A	N/A	N/A	N/A
Analysis					

# NCAAA KPI Reference Number S6.2

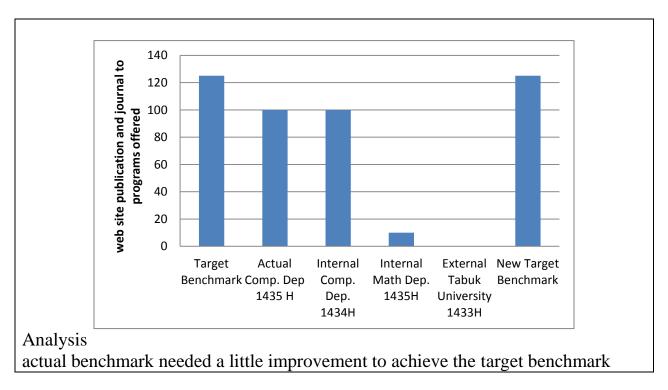
Institution/Program Reference Number S6.2

KPI:

18. Number of web site publication and journal subscriptions as a proportion of the number of programs offered

Target	Actual	Internal	Internal	External	New Target
Benchmark	Comp.	Comp.	Math Dep.	Tabuk	Benchmark
	Dep.	Dep.	1435H	University	
	1435 H	1434H		1433H	
125:1	300/3 =	300/3 =	10:1	N/A	125:1
	100	100			

المملكة العربية السعودية وزارة التعليم العالي جامعة المجمعة كلية العلوم بالزلفي قسم علوم الحاسب والمعلومات



#### NCAAA KPI Reference Number S6.3

Institution/Program Reference Number S6.3

#### KPI:

19. Stakeholder evaluation of the digital library.

(Average overall rating of the adequacy of the digital library, including:

a) User friendly website

b) Availability of the

digital databases,

c) Accessibility for users

d) Library skill training

,	<u> </u>			<u> </u>	
Target	Actual	Internal	Internal	External	New Target
Benchmark	Comp.	Comp.	Math	Tabuk	Benchmark
	Dep.1435 H	Dep.	Dep.	University	
		1434H	1435H	1433H	
N/A	N/A	N/A	N/A	N/A	N/A
Analysis					•

# NCAAA KPI Reference Number S7.1

المملكة العربية السعودية وزارة التعليم العالي جامعة المجمعة كلية العلوم بالزلفي قسم علوم الحاسب والمعلومات

Institution/Program Reference Number S7.1

#### KPI:

- 20. Annual expenditure on IT budget, including:
- a) Percentage of the total Institution, or College, or Program budget allocated for IT;
- b) Percentage of IT budget allocated per program for institutional for programmatic;
- c) Percentage of IT budget allocated for software licenses;
- d) Percentage of IT budget allocated for IT security;
- e) Percentage of IT budge allocated for IT maintenance.

- /					
Target	Actual	Internal	Internal	External	New Target
Benchmark	Comp.	Comp.	Math Dep.	Tabuk	Benchmark
	Dep.	Dep.	1435H	University	
	1435 H	1434H		1433H	
N/A	N/A	N/A	6000:1	N/A	N/A
Analysis					

#### NCAAA KPI Reference Number S7.2

Institution/Program Reference Number S7.2

#### KPI:

- 21. Stakeholder evaluation of the IT services. (Average overall rating of the adequacy of:
- a) IT availability,

b) Security,

c) Maintenance,

d)

Accessibility

e) Support systems,

f) Software and up-dates,

g) Age of

hardware, and

h) Other viable indicators of service on a five-point scale of an annual survey.)

Target Benchmark	Actual Comp. Dep.1435 H	Internal Comp. Dep.	Internal Math Dep.	External Tabuk University	New Target Benchmark
N/A	N/A	1434H N/A	1435H 3:1	1433H N/A	N/A

المملكة العربية السعودية وزارة التعليم العالي جامعة المجمعة كلية العلوم بالزلفي قسم علوم الحاسب والمعلومات

**Analysis** 

NCAAA KPI Reference Number S7.3

Institution/Program Reference Number S7.3

KPI:

22. Stakeholder evaluation of

a) Websites,

b) e-learning services

c)

Hardware and software

d) Accessibility

e) Learning and Teaching

f)

Assessment and service

g) Web-based electronic data management system or electronic resources (for example: institutional website providing resource sharing, networking & relevant information, including e-learning, interactive learning & teaching between students & faculty on a five point scale of an annual survey).

Target	Actual	Internal	Internal	External	New Target
Benchmark	Comp.	Comp.	Math Dep.	Tabuk	Benchmark
	Dep.	Dep.	1435H	University	
	1435 H	1434H		1433H	
N/A	N/A	N/A	70%	N/A	N/A
Analysis					

NCAAA KPI Reference Number S8.1

Institution/Program Reference Number S8.1

KPI:

23. Total operating expenditure (other than accommodation and student allowances) per student.

Target	Actual	Internal	Internal	External	New Target
Benchmark	Comp.	Comp.	Math Dep.	Tabuk	Benchmark
	Dep.	Dep.	1435H	University	
	1435 H	1434H		1433H	
N/A	N/A	N/A	N/A	N/A	N/A

المملكة العربية السعودية وزارة التعليم العالي جامعة المجمعة كلية العلوم بالزلفي قسم علوم الحاسب والمعلومات

# **Analysis**

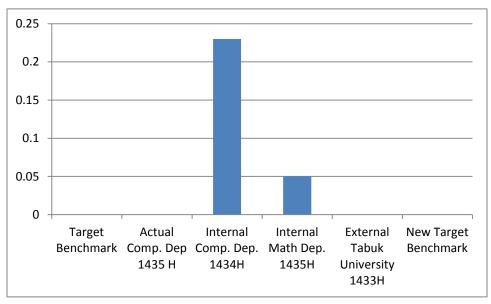
NCAAA KPI Reference Number S9.1

Institution/Program Reference Number S9.1

#### KPI:

24. Proportion of teaching staff leaving the institution in the past year for reasons other than age retirement

Target	Actual	Internal	Internal	External	New Target
Benchmark	Comp.	Comp.	Math Dep.	Tabuk	Benchmark
	Dep.	Dep.	1435H	University	
	1435H	1434H		1433H	
0.0	0.0	23%	5%	N/A	0.0



### **Analysis**

The actual benchmarks show that no teaching staff left the institution last year for reasons other than age retirement

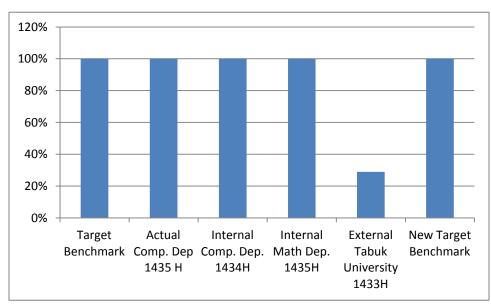
# NCAAA KPI Reference Number S9.2

المملكة العربية السعودية وزارة التعليم العالي جامعة المجمعة كلية العلوم بالزلفي قسم علوم الحاسب والمعلومات

Institution/Program Reference Number S9.2 KPI:

25. Proportion of teaching staff participating in professional development activities during the past year.

detivities defing the past year.							
Target	Actual	Internal	Internal	External	New		
Benchmark	Comp. Dep.	Comp.	Math Dep.	Tabuk	Target		
	1435H	Dep	1435H	University	Benchmark		
		1434H		1433H			
100%	100%	100%	100%	29%	100%		



Analysis

It is shown that the actual benchmark was 100%; so it meets the target benchmark.

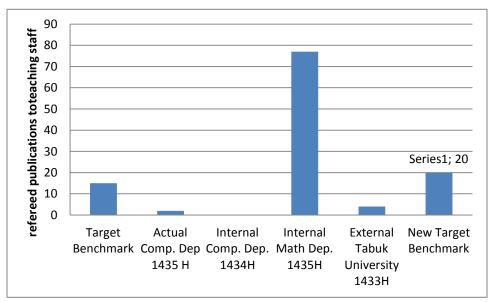
NCAAA KPI Reference Number S10.1 Institution/Program Reference Number S10.1 KPI:

26. Number of refereed publications in the previous year per full time equivalent

المملكة العربية السعودية وزارة التعليم العالي جامعة المجمعة كلية العلوم بالزلفي قسم علوم الحاسب والمعلومات

member of teaching staff. (Publications based on the formula in the Higher Council Bylaw excluding conference presentations)

Target	Actual	Internal	Internal	External	New Target
Benchmark	Comp.	Comp.	Math Dep.	Tabuk	Benchmark
	Dep.	Dep.	1435H	University	
	1435H	1434H		1433H	
15	2	0	77	4	20



**Analysis** 

Through this KPI, it is clear shown that the actual benchmark is less than the target benchmarks, but it is better than the last year which is 0%. However, the actual benchmark is much less than internal benchmark (Math Dep.).

#### Recommendations

- 1- Increasing efficiency research groups.
- 2-Increasing support the scientific research.

# NCAAA KPI Reference Number S10.2

المملكة العربية السعودية وزارة التعليم العالي جامعة المجمعة كلية العلوم بالزلفي قسم علوم الحاسب والمعلومات

Institution/Program Reference Number S10.2 KPI:

27. Number of citations in refereed journals in the previous year per full time equivalent teaching staff

11	- 1						
Target	Actual	Internal	Internal	External	New Target		
Benchmark	Comp.	Comp.	Math Dep.	Tabuk	Benchmark		
	Dep.	Dep	1435H	University			
	1435H	1434H		1433H			
N/A	N/A	N/A	4	1.8	N/A		
Analysis			•				

NCAAA KPI Reference Number S10.3

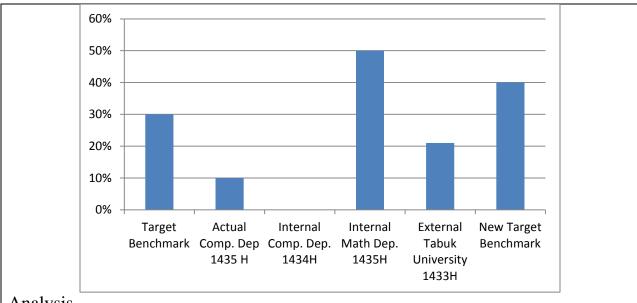
Institution/Program Reference Number S10.3

KPI:

28. Proportion of full time member of teaching staff with at least one refereed publication during the previous year.

Target Benchmark	Actual Comp.Dep. 1435H	Internal Comp. Dep 1434H	Internal Math Dep. 1435H	External Tabuk University 1433H	New Target Benchmark
30%	10%	0%	50%	21%	40%

المملكة العربية السعودية وزارة التعليم العالي جامعة المجمعة كلية العلوم بالزلفي قسم علوم الحاسب والمعلومات



Analysis

Through this KPI, it is clear shown that the actual benchmark is less than the target benchmarks, but it is better than the last year which is 0%. However, the actual benchmark is much less than the internal benchmark (Math Dep.).

#### Recommendations

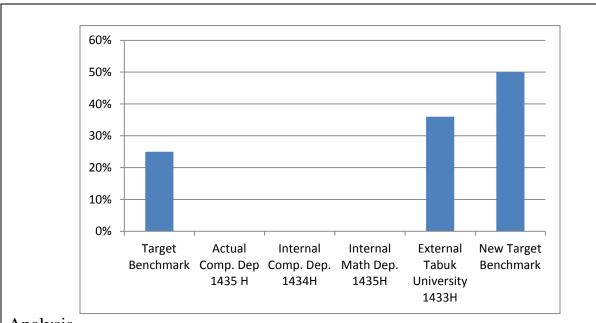
- 1- Increasing efficiency research groups.
- 2- Establish postgraduate programs

# NCAAA KPI Reference Number S10.4 Institution/Program Reference Number S10.4 KPI:

29. Number of papers or reports presented at academic conferences during the past year per full time equivalent members of teaching staff

Target	Actual	Internal	Internal	External	New Target
Benchmark	Comp.	Comp.	Math Dep.	Tabuk	Benchmark
	Dep.	Dep	1435H	University	
	1435H	1434H		1433H	
25%	0%	0%	0%	36%	50%

المملكة العربية السعودية وزارة التعليم العالي جامعة المجمعة كلية العلوم بالزلفى قسم علوم الحاسب والمعلومات



**Analysis** 

Through this KPI, it is shown that the actual benchmark and the internal benchmarks (last year and Math Dep.) was zero.

#### Recommendations

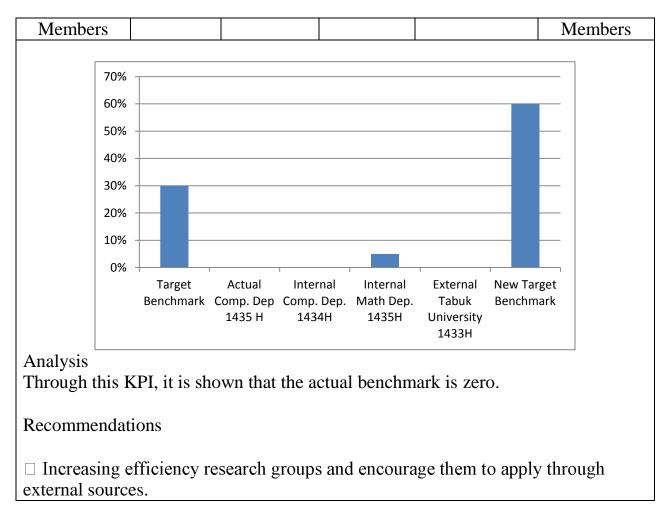
1-Encourage the teaching staff for participating in academic conferences and support them.

# NCAAA KPI Reference Number S10.5 Institution/Program Reference Number S10.5 KPI:

30. Research income from external sources in the past year as a proportion of the number of full time teaching staff members

Target	Actual	Internal	Internal	External	New Target
Benchmark	Comp.	Comp.	Math Dep.	Tabuk	Benchmark
	Dep.	Dep.	1435H	University	
	1435H	1434H		1433H	
30% of Staff	0%	0%	5%		60% of Staff

المملكة العربية السعودية وزارة التعليم العالي جامعة المجمعة كلية العلوم بالزلفي قسم علوم الحاسب والمعلومات



NCAAA KPI Reference Number S10.6 Institution/Program Reference Number S10.6 KPI:

31. Proportion of the total, annual operational budget dedicated to research.

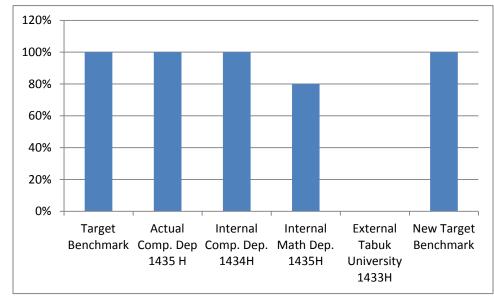
erviroportion of the total, thintain operational coages are all the continued to								
Target	Actual	Internal	Internal	External	New Target			
Benchmark	Comp.	Comp.Dep.1434H	Math	Tabuk	Benchmark			
	Dep.		Dep.	University				
	1435H		1435H	1433H				
N/A	N/A	N/A	20%	N/A	N/A			
Analysis								

المملكة العربية السعودية وزارة التعليم العالي جامعة المجمعة كلية العلوم بالزلفي قسم علوم الحاسب والمعلومات

NCAAA KPI Reference Number S11.1 Institution/Program Reference Number S11.1 KPI:

32. Proportion of full time teaching and other staff actively engaged in community service activities

501 1100 0002 110105						
Target	Actual	Internal	Internal	External	New Target	
Benchmark	Comp.	Comp.	Math Dep.	Tabuk	Benchmark	
	Dep.	Dep.	1435H	University		
	1435H	1434H		1433H		
100%	100%	100%	80%	N/A	100%	



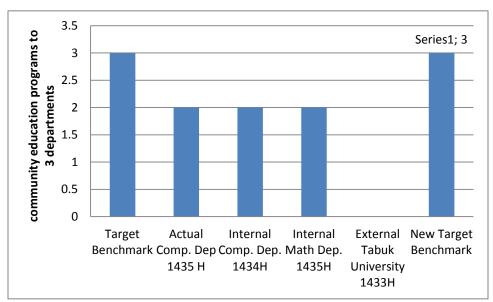
**Analysis** 

It is shown that the actual benchmark was 100%; so it meets the target benchmark.

NCAAA KPI Reference Number S11.2 Institution/Program Reference Number S11.2 KPI:

33. Number of community education programs provided as a proportion of the

number of departments.								
Target Benchmark	Actual Comp. Dep. 1435H	Internal Comp. Dep. 1434H	Internal Math Dep. 1435H	External Tabuk University 1433H	New Target Benchmark			
3/3	2/3	2/3	2/3	N/A	3/3			



# **Analysis**

Through this KPI, it is shown that the actual benchmark is less than the target benchmarks. However, the actual benchmark is equal to internal benchmarks (last year and Math Dept.).

# Recommendations

1-Increasing number of community education programs to encourage the employers in order to complete their study.